





Reconomy SiteBuddy™app User manual

Reconomy SiteBuddy app user manual

Contents


- Login
- 2 Choose your path
- 3 Create your **order**
- 4. Movements
- Movement options
- Raise service log



Login



Once SiteBuddy has been installed on your smartphone, you will be prompted to enter your login details. You will need your username and password to access the app.

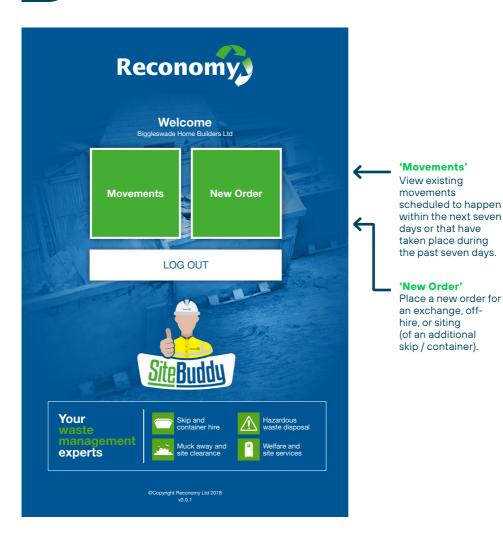




Choose your path



Once logged in, you have two options for how to proceed - view current movements or start a new order.






Create your order (live sites)



If you choose to create a new order, this is the first screen you will see. This screen will list all of your live sites, allowing you to select which site the new order is for.

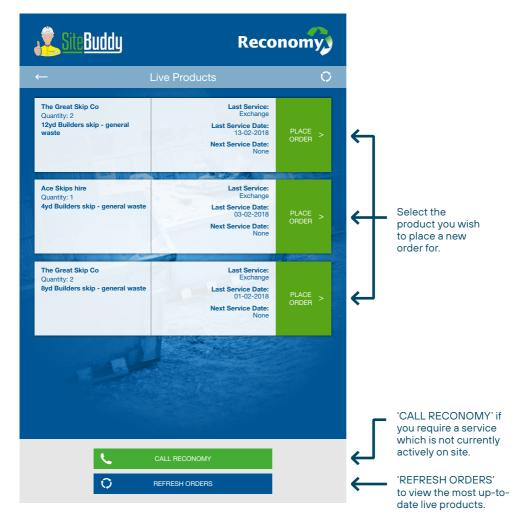




Create your order (live products)



Once you have selected a live site, the next screen will list all of the live products currently on that site.

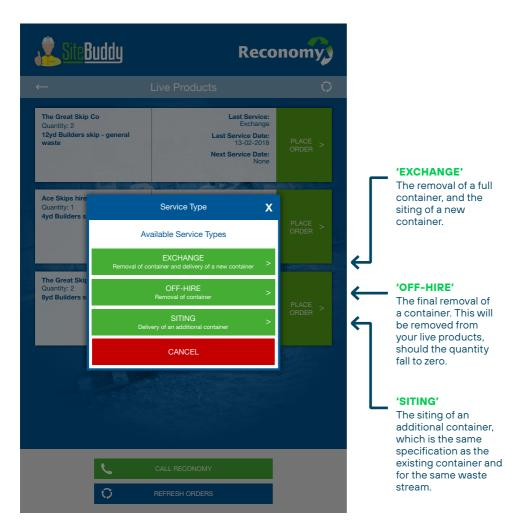




Create your order (service type)



Choose what type of service you require for the selected product.

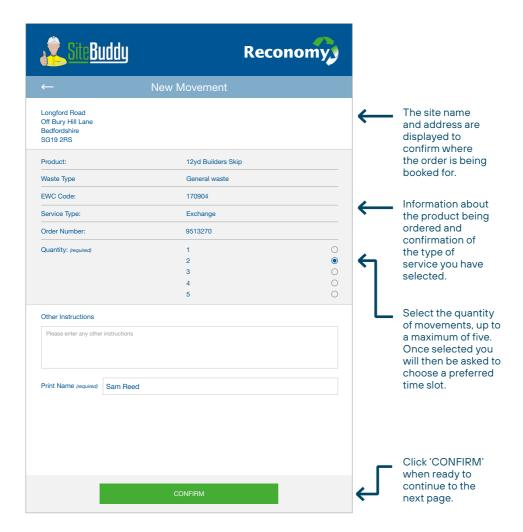




Create your order (new movement)



Enter the appropriate details relating to the new movement you are creating.

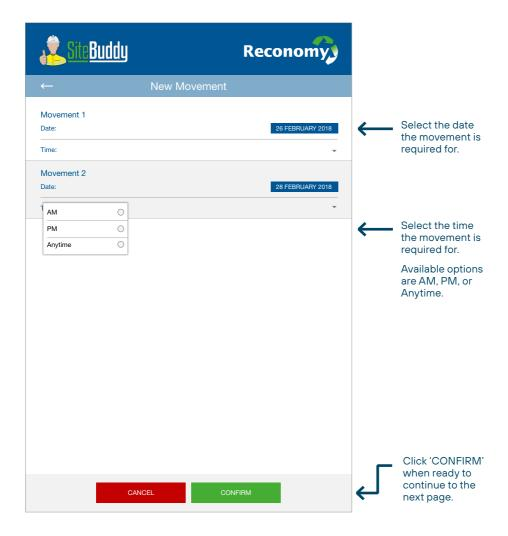




Create your order (schedule)



Enter the appropriate details relating to the new movement you are creating.

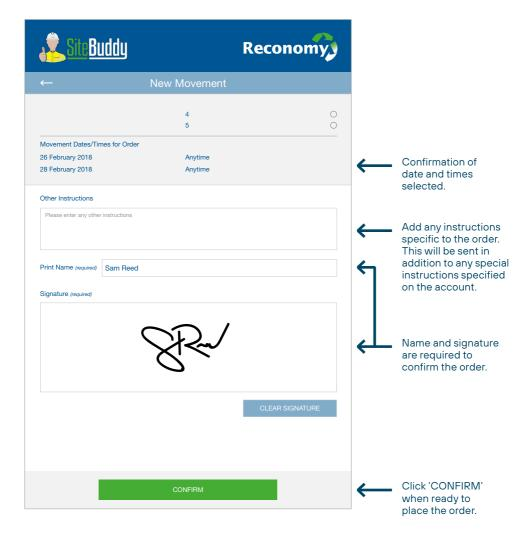




Create your order (completion)



Enter the appropriate details relating to the new movement you are creating, and sign when ready.

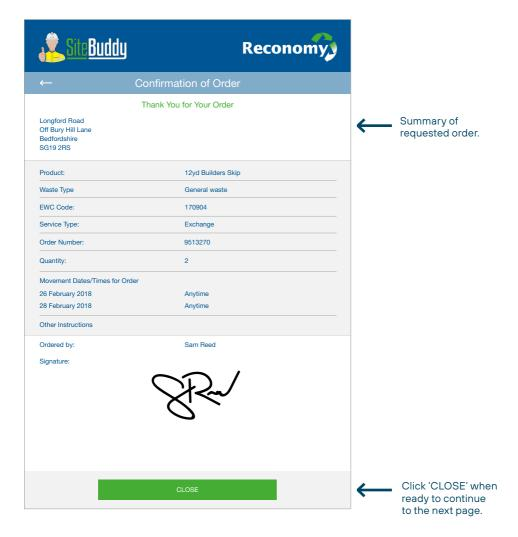




Create your order (confirmation)



This screen reviews all the details of the order you have placed.





Movements (overview)



This page is accessible by clicking 'Movements' from the home screen, and displays a list of orders for all your sites and the details of each order.





Movements (further information)



If you click to view further information about the order, you will be taken to this page.






Movement options



If you click the button for additional actions, you will be taken to this page.



Place a new order for an exchange, an off-hire, or a siting (of an additional skip / container).

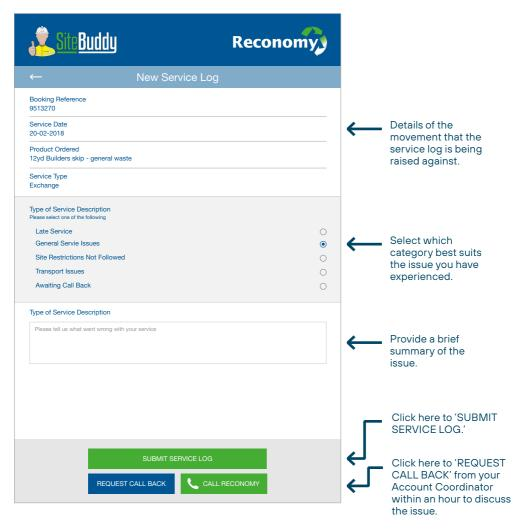
This allows you to create a service log about an issue you've experienced with your order.



Raise Service Log (creation)



To create a service log, enter the appropriate details.

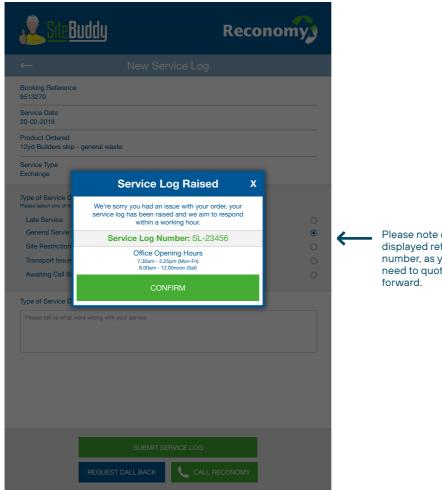




Raise Service Log (confirmation)



Confirmation that your service log has been submitted.



Please note down the displayed reference number, as you may need to quote it going



Useful information

Username

For dedicated support please call us on



01952 216 202







Search Reconomy SiteBuddy

Reconomy

Kelsall House Stafford Court Stafford Park 1 Telford Shropshire TF3 3BD

01952 216 202

sales@reconomy.com

reconomy.com